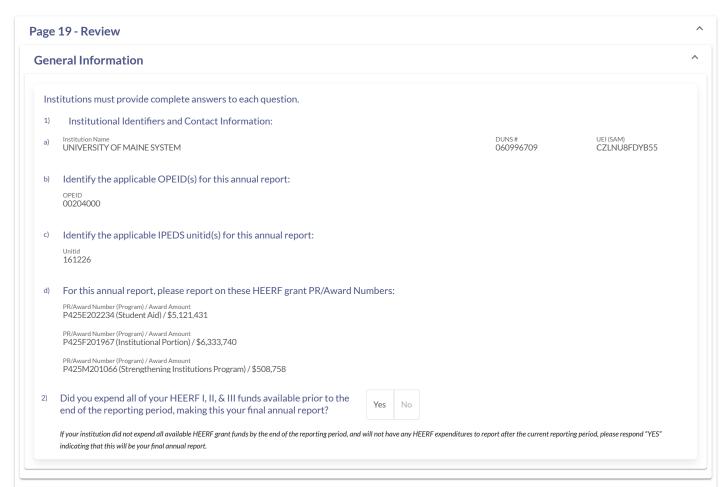
ESF / ESF Reporting / HEER - 060996709 - Year Three - Page 19 - Review

HEER

Recipient Reporting Data Collection - Year Three

Submitted: christine.wilson@maine.edu - 5/9/2023, 10:33:14 AM



3) Reporting on institution websites:

...............................

HEERF quarterly reporting webpage URL:

Quarterly Reporting URL

Websites

https://www.umf.maine.edu/accountability/umf-covid-reports/

Student and Institutional Portion Reporting: Provide all active website URLs posted by your campus, or by the institution on behalf of your campus(es), as required by the public posting requirement from the May 13, 2021 notice in the Federal Register² for the student and institutional portion including any active URLs that provide archived information.³

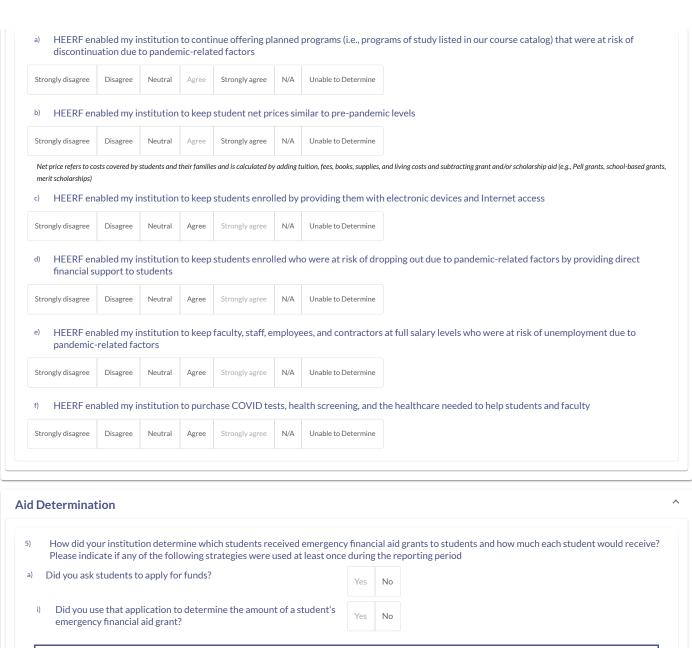
https://www.umf.maine.edu/accountability/umf-covid-reports/

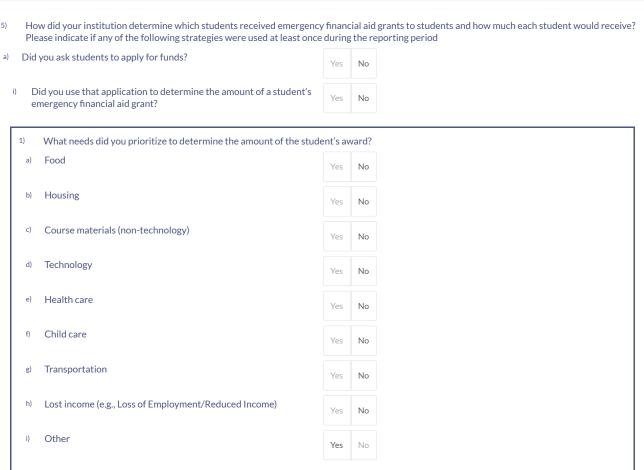
 $^2 See \ https://www.federalregister.gov/d/2021-10196$

³Include active landing/portal page(s) for quarterly reporting webpage(s). In addition, report any active quarterly reporting webpage(s) not referenced or linked from landing or portal pages including those that were published prior to quarterly reporting guidance (https://www2.ed.gov/about/offices/list/ope/heerfquarterlyreport2022.pdf)

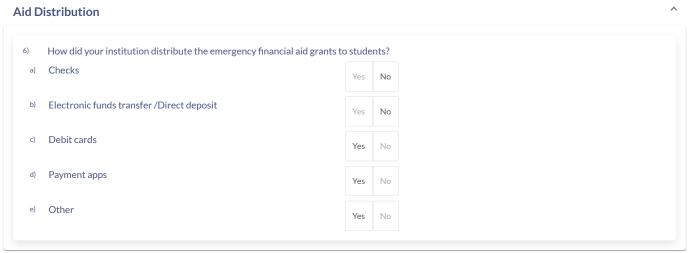
How Aid Helped

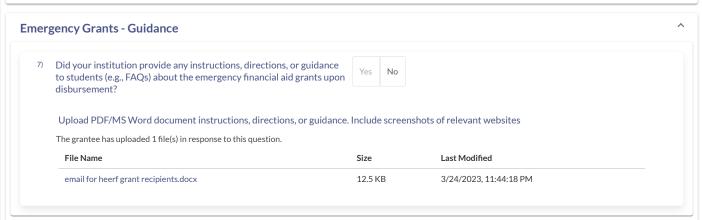
4) How has HEERF helped your institution and your students?





		2) Did your application require students to submit supporting documentation of their needs or difficulty meeting expenses?	Yes	No	
I	b)	Did you use any institutional administrative data (pre-existing data that did not come from a HEERF-specific application form) in determining the amount of funds awarded to students?	Yes	No	
(c)	Did your institution use a specific methodology to calculate award amounts that is captured in a flowchart, set of equations, a formula, or other documentation?	Yes	No	
Aid	d [Distribution			^
6	a)	How did your institution distribute the emergency financial aid grants to Checks	stude Yes		





8) What percentage of students received emergency grants and how much did students receive in emergency grants by fund type and student type? Note: Institutions must provide complete answers to each question. a) Complete the following table: When IPEDS definitions apply (categories labeled with "(IPEDS categories)" in the form), use the same category for each student that is used to report to IPEDS. For the second and third annual HEERF reports (reporting on calendar years 2021 and 2022 in early 2022 and early 2023 respectively), if a student is not reported to IPEDS, for example because they are not enrolled for credit in courses that could lead to an award, then report that student under "Students not categorized in IPEDS" in the fourth, and fifth annual HEERF reports "Students not categorized in IPEDS" will no longer be an option in the form and institutions will need to track all of their students (regardless of if they would be included in IPEDS enrollment counts) and categorize them using the IPEDS classification methodology Emergency Financial Aid Grants Awarded to Students: Report only disbursements related to Emergency Financial Aid Grants including using those grants to satisfy outstanding accounts. Any disbursements unrelated to Emergency Financial Aid Grants should not be included in the reported expenditures Undergraduate 6 full-time 8 Pell Undergraduate 6 full-time 8 Non-

	Undergraduate ₆ full-time ₈ Pell grant recipients ₉	Undergraduate ₆ full-time ₈ Non- Pell grant recipients ₁₀	Undergraduate ₆ part-time Pell grant recipients	Undergraduate ₆ part-time Non- Pell grant recipients	Graduate full-time recipients	Graduate part-time recipients	Other ₇	Total
Number of Students How many students were enrolled? (unduplicated	Number 708	Number 823	Number 48	Number 120	Number 95	Number 211	Number O	Total 2,005

	Undergraduate ₆ full-time ₈ Pell grant recipients ₉	Undergraduate ₆ full-time ₈ Non- Pell grant recipients ₁₀	Undergraduate ₆ part-time Pell grant recipients	Undergraduate ₆ part-time Non- Pell grant recipients	Graduate full-time recipients	Graduate part-time recipients	Other ₇	Total
count for the reporting period)								
Number of HEERF Student Recipients - Emergency Grants to Students (unduplicated) How many students received HEERF emergency financial aid grants? (unduplicated across all HEERF sections)	Number 232	Number 208	Number 16	Number 13	Number 15	Number 11	Number O	Total 495
HEERF (a)(1) Student Aid Portion Amount Disbursed What was the amount disbursed directly to students as Emergency Financial Aid Grants?	Amount \$ 589,938.00	Amount \$512,536.00	Amount \$ 20.432.92	Amount \$ 32,489.00	Amount \$37,096.00	Amount \$13,350.00	Amount \$ 0.00	Total \$1,205,841.92
HEERF (a)(1) Student Aid Portion Amount Disbursed What was the amount of Emergency Financial Aid Grants applied to satisfy student's outstanding account balance upon receiving affirmative written consent from students to do so? If funds were not used for this purpose, report \$0. Include only amounts that benefited students who directly received Emergency Financial Aid Grants.	Amount \$ 158,101.00	Amount \$ 140,099.00	Amount \$ 25,227.00	Amount \$1,000.00	Amount \$ 10,000.00	Amount \$11,123.00	Amount \$0.00	Total \$345,550.00
HEERF (a)(1) Institutional Portion Amount Disbursed What was the amount disbursed directly to students as Emergency Financial Aid Grants?	Amount \$ 0.00	Amount \$0.00	Amount \$ 0.00	Amount \$0.00	Amount \$ 0.00	Amount \$ 0.00	Amount \$ 0.00	Total \$0.00
HEERF (a)(1) Institutional Portion Amount Disbursed What was the amount of Emergency Financial Aid Grants applied to satisfy student's outstanding account balances upon receiving affirmative written consent from students to do so? If funds were not used for this purpose, report \$0. Include only amounts that benefited students who directly received Emergency Financial Aid Grants. If funds were used to discharge account balances as lost revenue using institutional funds without affirmative written consent, do not report here, report in 9b as unpaid student accounts receivable or other student account debts.		Amount \$0.00	Amount \$0.00	Amount \$ 0.00	Amount \$ 0.00	Amount \$ 0.00	Amount \$0.00	Total \$0.00

 $^{^6\}mbox{For students}$ in both undergraduate and graduate categories, classify as a graduate student.

 $^{^{7}} Students\ that\ are\ not\ considered\ undergraduate\ or\ graduate\ students, for\ example,\ non-credit\ students.$

 $^{^8\}mbox{For students}$ who had multiple enrollment intensities, classify as full-time.

 $^9 Designate the student as a Pell grant recipient if the student was a Pell grant recipient at any time within the applicable reporting period.\\$

¹⁰Includes non-FAFSA filers.

Emergency Grants - (a)(2), (a)(3), and (a)(4) Funds

What percentage of students received emergency grants and how much did students receive in emergency grants by fund type and student type? Note: Institutions must provide complete answers to each question.

a) Complete the following table:

When IPEDS definitions apply (categories labeled with "(IPEDS categories)" in the form), use the same category for each student that is used to report to IPEDS. For the second and third annual HEERF reports (reporting on calendar years 2021 and 2022 in early 2022 and early 2023 respectively), if a student is not reported to IPEDS, for example because they are not enrolled for credit in courses that could lead to an award, then report that student under "Students not categorized in IPEDS." In the fourth, and fifth annual HEERF reports "Students not categorized in IPEDS" will no longer be an option in the form and institutions will need to track all of their students (regardless of if they would be included in IPEDS enrollment counts) and categorize them using the IPEDS classification methodology

Emergency Financial Aid Grants Awarded to Students: Report only disbursements related to Emergency Financial Aid Grants including using those grants to satisfy outstanding accounts. Any disbursements unrelated to Emergency Financial Aid Grants should not be included in the reported expenditures

	Undergraduate ₆ full-time ₈ Pell grant recipients ₉	Undergraduate ₆ full-time ₈ Non- Pell grant recipients ₁₀	Undergraduate ₆ part-time Pell grant recipients	Undergraduate ₆ part-time Non- Pell grant recipients	Graduate full-time recipients	Graduate part-time recipients	Other ₇	Total
HEERF (a)(2) Amount Disbursed (HBCUs, TCCUs, MSIs, and SIP) What was the amount disbursed directly to students as Emergency Financial Aid Grants? If funds were not used for this purpose, report \$0.	Amount	Amount	Amount	Amount	Amount	Amount	Amount	Total
	\$0.00	\$ 0.00	\$0.00	\$0.00	\$0.00	\$0.00	\$0.00	\$0.00
HEERF (a)(2) Amount Disbursed (HBCUs, TCCUs, MSIs, and SIP) What was the amount of Emergency Financial Aid Grants applied to satisfy student's outstanding account balances upon receiving affirmative written consent from students to do so? If funds were not used for this purpose, report \$0. Include only amounts that benefited students who directly received Emergency Financial Aid Grants. If funds were used to discharge account balances as lost revenue using institutional funds without affirmative written consent, do not report here, report in 9b as unpaid student accounts receivable or other student account debts.	Amount	Amount	Amount	Amount	Amount	Amount	Amount	Total
	\$ 0.00	\$0.00	\$0.00	\$0.00	\$ 0.00	\$0.00	\$0.00	\$0.00

 $^{^6\}mbox{For students}$ in both undergraduate and graduate categories, classify as a graduate student.

Emergency Grants - Min/Max, Calculated Totals, and Averages

What percentage of students received emergency grants and how much did students receive in emergency grants by fund type and student type? Note: Institutions must provide complete answers to each question.

a) Complete the following table:

When IPEDS definitions apply (categories labeled with "(IPEDS categories)" in the form), use the same category for each student that is used to report to IPEDS. For the second and third annual HEERF reports (reporting on calendar years 2021 and 2022 in early 2022 and early 2023 respectively), if a student is not reported to IPEDS, for example because they are not enrolled for credit in courses that could lead to an award, then report that student under "Students not categorized in IPEDS." In the third, fourth, and fifth annual HEERF reports "Students not categorized in IPEDS" will no longer be an option in the form and institutions will need to track all of their students (regardless of if they would be included in IPEDS enrollment counts) and categorize them using the IPEDS classification methodology

 $^{^{7}}$ Students that are not considered undergraduate or graduate students, for example, non-credit students.

 $^{^8 \}mbox{For students}$ who had multiple enrollment intensities, classify as full-time.

⁹Designate the student as a Pell grant recipient if the student was a Pell grant recipient at any time within the applicable reporting period.

¹⁰Includes non-FAFSA filers.

 $^{^{13}}$ Do NOT include funds from the Institutional Resilience and Expanded Postsecondary Opportunity (IREPO) funds as part of this annual performance report.

Emergency Financial Aid Grants Awarded to Students: Report only disbursements related to Emergency Financial Aid Grants including using those grants to satisfy outstanding accounts. Any disbursements unrelated to Emergency Financial Aid Grants should not be included in the reported expenditures

	Undergraduate ₆ full-time ₈ Pell grant recipients ₉	Undergraduate ₆ full-time ₈ Non- Pell grant recipients ₁₀	Undergraduate ₆ part-time Pell grant recipients	Undergraduate ₆ part-time Non- Pell grant recipients	Graduate full-time recipients	Graduate part-time recipients	Other ₇	Total
Minimum and maximum award Minimum (non-zero amount) combined (combined across HEERF funds) amount awarded to any one student who received any HEERF funds.	Amount \$190.00	Amount \$160.00	Amount \$ 500.00	Amount \$ 140.00	Amount \$ 1,000.00	Amount \$150.00	Amount \$0.00	Overall Minimum \$140.00
Minimum and maximum award Maximum combined (combined across HEERF funds) amount awarded to any one student who received any HEERF funds.	Amount \$7,200.00	Amount \$8,000.00	Amount \$ 5,892.92	Amount \$5,000.00	Amount \$ 5,000.00	Amount \$ 5,000.00	Amount \$ 0.00	Overall Maximum \$8,000.00
HEERF Amount of Grants Disbursed What was the amount of grants disbursed to students through all HEERF funds?	Amount \$748,039.00	Amount \$652,635.00	Amount \$45,659.92	Amount \$33,489.00	Amount \$47,096.00	Amount \$24,473.00	Amount \$0.00	Total \$1,551,391.9
Average HEERF Amount Awarded Among students who received HEERF emergency financial aid grants, what was the average award amount per student?	Amount \$3,224.31	Amount \$3,137.67	Amount \$2,853.75	Amount \$2,576.08	Amount \$3,139.73	Amount \$2,224.82	A	Total \$3,134.13

 $^{^6}$ For students in both undergraduate and graduate categories, classify as a graduate student.

Emergency Grants - Title IV

- What percentage of students received emergency grants and how much did students receive in emergency grants by fund type and student type? Note: Institutions must provide complete answers to each question.
- b) Among the students enrolled in your institution, how many were NOT Title IV eligible throughout their enrollment during the reporting period?

 Anong the students enrolled in your institution, how many were NOT Title IV eligible throughout their enrollment during the reporting period?

Based on the Department's Final Regulations issued on May 14, 2021 (86 FR 26608, available at https://www.federalregister.gov/d/2021-10190), students are not required to be eligible for Title IV student financial aid in order to receive HEERF emergency financial aid grants. Title IV eligibility for this question is based on the number of students for whom the institution has received an Institutional Student Information Record (ISIR) plus the number of students who completed any alternative form developed by the institution. In reporting these data, students should be classified as Title IV eligible if they were determined to be Title IV eligible at any point during the reporting period.

- in The percentage of students enrolled in your institution who were NOT Title IV eligible throughout their enrollment during the reporting period is Percentage of Eurolled Students Not Eligible 22.34%
- c) Among students who received emergency financial aid grants, how many were NOT Title IV eligible throughout their enrollment during the reporting period?

 Students Not Eligible Who Received Grants
 32
 - The percentage of students who received emergency financial aid grants who were not Title IV eligible throughout their enrollment during the reporting period is Percentage of Students Not Eligible Who Received Grants 6.46%

 $^{^{7}} Students\ that\ are\ not\ considered\ undergraduate\ or\ graduate\ students, for\ example,\ non-credit\ students.$

 $^{^8\}mbox{For students}$ who had multiple enrollment intensities, classify as full-time.

 $^{^9} Designate the student as a Pell grant recipient if the student was a Pell grant recipient at any time within the applicable reporting period.\\$

¹⁰Includes non-FAFSA filers.

- 8) What percentage of students received emergency grants and how much did students receive in emergency grants by fund type and student type? Note: Institutions must provide complete answers to each question.
- d) What number of students were enrolled, what number received emergency grants, and how much grant aid did the students receive by IPEDS race/ethnicity categories?

Race/Ethnicity (IPEDS categories)	Enrolled student count (unduplicated)	Number of students who received at least one Emergency Financial Aid Grant (unduplicated)	What was the total amount of Emergency Financial Aid Grants disbursed to students through all HEERF funds?	Average HEERF Amount Awarded
American Indian or Alaska Native	Count	Number	Amount	Amount
	10	1	\$ 3.370.00	\$3.370.00
Asian	Count	Number	Amount	Amount
	13	4	\$ 9,587.00	\$2,396.75
Black or African American	Count	Number	Amount	Amount
	42	23	\$ 81,664.00	\$3,550.61
Hispanic/Latino	Count	Number	Amount	Amount
	70	23	\$ 73,195.00	\$3,182.39
Native Hawaiian or Other Pacific Islander	Count 1	Number O	Amount \$ 0.00	Amount
White	Count	Number	Amount	Amount
	1,708	413	\$ 1,283,172.00	\$3,106.95
Two or more races	Count	Number	Amount	Amount
	66	21	\$ 57,953.92	\$2,759.71
Race/ethnicity unknown	Count	Number	Amount	Amount
	94	11	\$ 42,450.00	\$3,859.09
Nonresident alien	Count 1	Number O	Amount \$ 0.00	Amount
Students not categorized in IPEDS	Count O	Number O	Amount \$ 0.00	Amount

Emergency Grants - Gender and Age

- 8) What percentage of students received emergency grants and how much did students receive in emergency grants by fund type and student type?

 Note: Institutions must provide complete answers to each question.
- e) What number of students were enrolled, what number received emergency grants, and how much grant aid did the students receive by IPEDS gender categories?

Gender/Age (IPEDS categories)	Enrolled student count (unduplicated)	Number of students who received at least one Emergency Financial Aid Grant (unduplicated)	What was the total amount of grants disbursed to students through all HEERF funds?	Average HEERF Amount Awarded
Men	Count	Number	Amount	Amount
	605	143	\$ 474,267.92	\$3,316.56
Women	Count	Number	Amount	Amount
	1,400	352	\$ 1,077,124.00	\$3,060.01
Students not categorized in IPEDS	Count O	Number O	Amount \$ 0.00	Amount

What number of students were enrolled, what number received emergency grants, and how much grant aid did the students receive by IPEDS gender categories? Number of students who What was the total Average HEERF Amount Enrolled student count received at least one amount of grants Gender/Age (IPEDS categories) (unduplicated) **Emergency Financial Aid** disbursed to students Awarded through all HEERF funds? Grant (unduplicated) What number of students were enrolled, what number received emergency grants and how much grant aid did the students receive by IPEDS age categories? $Institutions should follow IPEDS Fall enrollment guidelines (\ https://nces.ed.gov/ipeds/use-the-data/survey-components/8/fall-enrollment) for when to capture a student's age. For example, institutions are the student's age of the student's age of the student's age. For example, institutions are the student's age of the student's age. For example, institutions are the student's age of the student's age. For example, institutions are the student's age of the student's age. For example, institutions are the student's age of the student's age. For example, institutions are the student's age of the student's age. For example, institutions are the student's age of the student's age of the student's age of the student's age. For example, institutions are the student's age of the$ operating on a traditional academic year calendar (semester, trimester, quarter, or 4-1-4) report Fall enrollment as of the institution's official fall reporting date or October 15. Institutions operating on a calendar that differs by program or that enrolls students on a continuous basis (referred to as program reporters) report Fall enrollment as students enrolled any time during the period August 1 and October 31.Number 59 Ages 25 and older 422 \$172,015.92 \$2,915.52 Number 436 Amount \$3,163.71 Count 1,583 Amount \$ 1,379,376.00 Ages 24 and younger Number 0 Amount \$ 0.00 Age not available in administrative records (e.g., IPEDS, FAFSA, etc.)

Institutional expenditures		
·	F funds expended during the reporting period on a	each of the following categories:
Providing additional Emergency Fi		
Amount in (a)(1) institutional dollars	Amount in (a)(2) dollars, if applicable	Amount in (a)(3) dollars, if applicable
\$0.00	\$0.00	\$0.00
Explanatory Notes		
Using Emergency Financial Aid Gra or fees.	ants to cover student outstanding account balanc	es for costs such as debt forgiveness, room, board, tuitio
Amount in (a)(1) institutional dollars $\$0.00$	Amount in (a)(2) dollars, if applicable $\$0.00$	Amount in (a)(3) dollars, if applicable $\$0.00$
Explanatory Notes		
Indirect cost recovery/facilities and	d administrative costs charged on the grants.	
Amount in (a)(1) institutional dollars $$0.00$	Amount in (a)(2) dollars, if applicable $$0.00$	Amount in (a)(3) dollars, if applicable $$0.00$
Explanatory Notes		
Covering the cost of providing add technology fees.	itional technology hardware to students, such as l	laptops or tablets, or covering the added cost of
Amount in (a)(1) institutional dollars $\$ 0.00$	Amount in (a)(2) dollars, if applicable $\$0.00$	Amount in (a)(3) dollars, if applicable $\$ 0.00$

Providing or subsidizing the costs of high-speed internet to students or faculty to transition to an online environment.

Amount in (a)(1) institutional dollars \$ 0.00

Amount in (a)(2) dollars, if applicable \$ 0.00

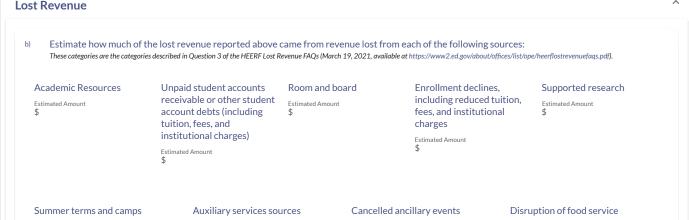
Amount in (a)(3) dollars, if applicable \$ 0.00

costs to reduce housing density; pa		housing to one student per room; subsidizing housing udents who need to be isolated; paying travel expense is interruptions.
Amount in (a)(1) institutional dollars \$ 0.00	Amount in (a)(2) dollars, if applicable $$0.00$	Amount in (a)(3) dollars, if applicable $$0.00$
Explanatory Notes		
Subsidizing food service to reduce of accommodate social distancing.	density in eating facilities, to provide pre-package	ed meals, or to add hours to food service operations to
Amount in (a)(1) institutional dollars 60.00	Amount in (a)(2) dollars, if applicable $$0.00$	Amount in (a)(3) dollars, if applicable $\$ 0.00$
Explanatory Notes		
Costs related to operating addition campus hours of operations.	al class sections to enable social distancing, such	as those for hiring more instructors and increasing
Amount in (a)(1) institutional dollars \$ 0.00	Amount in (a)(2) dollars, if applicable $$0.00$	Amount in (a)(3) dollars, if applicable $$0.00$
he Consolidated Appropriations Act, 2022 (P.L. 1 a)(2) programs (ALN 84.425J; T84.425K; 84.425 onstruction related to preventing, preparing for, a rantees must receive approval for the project fron	1.17-103), signed into law by President Biden on March 15, 2022, expil; 84.425M). Specifically, IHEs that received HEERF (a)(2) grant funds and responding to the coronavirus. Before commencing any renovation in the Department.	now may expend them on the acquisition of real property, renovations, or
Construction, Renovation, and Real the Consolidated Appropriations Act, 2022 (P.L. 1a)(2) programs (ALN 84.4251, T84.425K; 84.425 onstruction related to preventing, preparing for, a rantees must receive approval for the project from include in explanatory notes, title(s) of construction (a)(2) dollars, if applicable	1.17-103), signed into law by President Biden on March 15, 2022, expil; 84.425M). Specifically, IHEs that received HEERF (a)(2) grant funds and responding to the coronavirus. Before commencing any renovation in the Department.	now may expend them on the acquisition of real property, renovations, or
Construction, Renovation, and Real The Consolidated Appropriations Act, 2022 (P.L. 1 a)(2) programs (ALN 84.425J; T84.425K; 84.425 construction related to preventing, preparing for, a grantees must receive approval for the project from include in explanatory notes, title(s) of construction (a)(2) dollars, if applicable 5 0.00	1.17-103), signed into law by President Biden on March 15, 2022, expsit; 84.425M). Specifically, IHEs that received HEERF (a)(2) grant funds and responding to the coronavirus. Before commencing any renovation in the Department. In, renovation, and real property projects.	now may expend them on the acquisition of real property, renovations, or so, construction, or real property projects supported by HEERF (a)(2) grant fur grant fur the supported by HEERF (a)(2) grant fur gra
Construction, Renovation, and Real the Consolidated Appropriations Act, 2022 (Pl. 1 a)(2) programs (ALN 84.4251, T84.425K; 84.425 onstruction related to preventing, preparing for, a rantees must receive approval for the project from include in explanatory notes, title(s) of construction amount in (a)(2) dollars, if applicable 5 0.00 Our chasing, leasing, or renting addinates of students sharing equipment (a)(1) institutional dollars	1.17-103), signed into law by President Biden on March 15, 2022, expsit; 84.425M). Specifically, IHEs that received HEERF (a)(2) grant funds and responding to the coronavirus. Before commencing any renovation the Department. n, renovation, and real property projects. tional instructional equipment and supplies (such	now may expend them on the acquisition of real property, renovations, or s, construction, or real property projects supported by HEERF (a)(2) grant fur gran
Construction, Renovation, and Real the Consolidated Appropriations Act, 2022 (Pl. 1 a)(2) programs (ALN 84.4251, T84.425K; 84.425 onstruction related to preventing, preparing for, a rantees must receive approval for the project from include in explanatory notes, title(s) of construction amount in (a)(2) dollars, if applicable 5 0.00 Our chasing, leasing, or renting addinates of students sharing equipment (a)(1) institutional dollars	1.17-103), signed into law by President Biden on March 15, 2022, exp. 51; 84.425M). Specifically, IHEs that received HEERF (a)(2) grant fund: and responding to the coronavirus. Before commencing any renovation in the Department. In, renovation, and real property projects. tional instructional equipment and supplies (such the commencing of the commenci	now may expend them on the acquisition of real property, renovations, or s, construction, or real property projects supported by HEERF (a)(2) grant fur as laboratory equipment or computers) to reduce the provide time for disinfection between uses. Amount in (a)(3) dollars, if applicable
Construction, Renovation, and Real The Consolidated Appropriations Act, 2022 (PL. 1 a)(2) programs (ALN 84.425J; T84.425K; 84.425 construction related to preventing, preparing for, a grantees must receive approval for the project from include in explanatory notes, title(s) of construction and in (a)(2) dollars, if applicable 6 0.00 Purchasing, leasing, or renting additionable of students sharing equipm (Amount in (a)(1) institutional dollars 6 0.00 Explanatory Notes	1.17-103), signed into law by President Biden on March 15, 2022, exp. 51; 84.425M). Specifically, IHEs that received HEERF (a)(2) grant funds and responding to the coronavirus. Before commencing any renovation in the Department. In, renovation, and real property projects. Itional instructional equipment and supplies (such tent or supplies during a single class period and to Amount in (a)(2) dollars, if applicable \$0.00	now may expend them on the acquisition of real property, renovations, or so, construction, or real property projects supported by HEERF (a)(2) grant funds as laboratory equipment or computers) to reduce the provide time for disinfection between uses. Amount in (a)(3) dollars, if applicable \$0.00
Construction, Renovation, and Real The Consolidated Appropriations Act, 2022 (PL. 1 a)(2) programs (ALN 84.425J; T84.425K; 84.425 onstruction related to preventing, preparing for, a rantees must receive approval for the project from include in explanatory notes, title(s) of construction fund in (a)(2) dollars, if applicable is 0.00 Purchasing, leasing, or renting additionable of students sharing equipm funder of students sharing equipm for (a)(1) institutional dollars Explanatory Notes Purchasing faculty and staff training regular job responsibilities.	1.17-103), signed into law by President Biden on March 15, 2022, exp. 51; 84.425M). Specifically, IHEs that received HEERF (a)(2) grant funds and responding to the coronavirus. Before commencing any renovation in the Department. In, renovation, and real property projects. Itional instructional equipment and supplies (such tent or supplies during a single class period and to Amount in (a)(2) dollars, if applicable \$0.00	now may expend them on the acquisition of real property, renovations, or so, construction, or real property projects supported by HEERF (a)(2) grant fur as laboratory equipment or computers) to reduce the provide time for disinfection between uses. Amount in (a)(3) dollars, if applicable \$0.00
Construction, Renovation, and Real The Consolidated Appropriations Act, 2022 (PL. 1 a)(2) programs (ALN 84.425J; T84.425K; 84.425 onstruction related to preventing, preparing for, a rantees must receive approval for the project from include in explanatory notes, title(s) of construction fund in (a)(2) dollars, if applicable is 0.00 Purchasing, leasing, or renting additionable of students sharing equipm funder of students sharing equipm for (a)(1) institutional dollars Explanatory Notes Purchasing faculty and staff training regular job responsibilities.	1.17-103), signed into law by President Biden on March 15, 2022, exp. 51; 84.425M). Specifically, IHEs that received HEERF (a)(2) grant funds and responding to the coronavirus. Before commencing any renovation in the Department. In, renovation, and real property projects. tional instructional equipment and supplies (such ment or supplies during a single class period and to Amount in (a)(2) dollars, if applicable \$0.00	as laboratory equipment or computers) to reduce the provide time for disinfection between uses. Amount in (a)(3) dollars, if applicable Amount in (a)(3) dollars, if applicable
Construction, Renovation, and Real The Consolidated Appropriations Act, 2022 (P.L. 1 a)(2) programs (ALN 84.425J; T84.425K; 84.425 construction related to preventing, preparing for, a grantees must receive approval for the project fron nclude in explanatory notes, title(s) of construction Amount in (a)(2) dollars, if applicable 5 0.00 Purchasing, leasing, or renting addir number of students sharing equipm Amount in (a)(1) institutional dollars 6 0.00 Explanatory Notes Purchasing faculty and staff training regular job responsibilities. Amount in (a)(1) institutional dollars 6 0.00 Explanatory Notes	### 1.17-103), signed into law by President Biden on March 15, 2022, explic; 84.425M). Specifically, IHEs that received HEERF (a)(2) grant funds and responding to the coronavirus. Before commencing any renovation in the Department. In, renovation, and real property projects. #### Itional instructional equipment and supplies (such ment or supplies during a single class period and to Amount in (a)(2) dollars, if applicable \$0.00 #### One of the property of	as laboratory equipment or computers) to reduce the provide time for disinfection between uses. Amount in (a)(3) dollars, if applicable \$0.00 to staff who are providing training in addition to their

Implementing evidence-based practices to monitor and suppress coronavirus in accordance with public health guidelines.

Include campus safety and operations activities here. To the extent that campus safety and operations were not evidence-based, describe those activities in the explanatory notes field.

4-
tment due to the recent 79A of the Higher Education Act of
dollars, if applicable
11
mate of lost revenue.
dollars, if applicable
li .
dollars, if applicable
11
dollars, if applicable



Dormitory services Estimated Amount Stimated Amount Estimated Amount Stimated Amount Amount Stimated Amount Stimated Amount Amount Stimated Amount Amount Stimated A	Estimated Amount \$	Estimated Amount \$	Estimated Amount \$	Estimated Amount \$
Estimated Amount \$ Estimated Amount \$ Estimated Amount \$ Estimated Amount \$ Total (a)(1) lost revenue funds Total (a)(2) lost revenue funds Total (a)(3) lost revenue funds TOTAL LOST REVENUE HEERF \$ 0.00 \$ 0.00 \$ Estimated Amount \$ Estimated Amount \$ Estimated Amount \$ Total (a)(1) lost revenue funds TOTAL LOST REVENUE HEERF \$ 0.00 \$ Estimated Amount \$	Estimated Amount	Estimated Amount	external events such as weddings, receptions, or conferences (other than facilities associated with sectarian instruction or religious worship) Estimated Amount	Estimated Amount
\$ 0.00 \$ 0.00 \$ 0.00 \$ Estimated amounts need to sum to amounts	Estimated Amount	Estimated Amount	Estimated Amount	Estimated Amount
				\$0.00

Enrollment - Academic

Provide the unduplicated count of students who were enrolled at least once as a degree/certificate seeking student within the reporting period and their enrollment status at the end reporting period. The three statuses (completed, withdrawn, and still enrolled) need to add up to the total number of students enrolled.

Enrollment status for all degree/certificate-seeking students for the current reporting period

Complete the following table for the applicable reporting period

	Number of degree/certificate seeking students	Number of degree/certificate seeking students who completed a program at your institution during the reporting period	Number of degree/certificate seeking students who did not complete during the reporting period but were still enrolled at your institution (i.e., last enrollment record at the end of the reporting period is not a withdraw record)	Number of degree/certificate seeking students who did not complete and withdrew from your institution (i.e., no completion record during the reporting period and the last enrollment record at the end of the reporting period is a withdraw record)
Academic level UNDERGRADUATE STUDENTS For students in both undergraduate and graduate categories, classify as a graduate student	Number	Number	Number	Number
	1,699	287	1,163	249
Academic level GRADUATE STUDENTS For students in both undergraduate and graduate categories, classify as a graduate student	Number	Number	Number	Number
	306	66	212	28
Pell grant status (undergraduates only) PELL GRANT RECIPIENTS Designate the student as a Pell grant recipient if the student was a Pell grant recipient at any time within the applicable reporting period	Number	Number	Number	Number
	756	121	536	99
Pell grant status (undergraduates only) NON-PELL GRANT RECIPIENTS Designate the student as a Pell grant recipient if the student was a Pell grant recipient at any time within the applicable reporting period	Number	Number	Number	Number
	943	166	627	150

	Number of degree/certificate seeking students	Number of degree/certificate seeking students who completed a program at your institution during the reporting period	Number of degree/certificate seeking students who did not complete during the reporting period but were still enrolled at your institution (i.e., last enrollment record at the end of the reporting period is not a withdraw record)	Number of degree/certificate seeking students who did not complete and withdrew from your institution (i.e., no completion record during the reporting period and the last enrollment record at the end of the reporting period is a withdraw record)
Enrollment intensity PART-TIME For students who had multiple enrollment intensities, classify as full-time	Number	Number	Number	Number
	379	76	190	113
Enrollment intensity FULL-TIME For students who had multiple enrollment intensities, classify as full-time	Number	Number	Number	Number
	1,626	277	1,185	164

Enrollment - Race

10) Provide the unduplicated count of students who were enrolled at least once as a degree/certificate seeking student within the reporting period and their enrollment status at the end reporting period. The three statuses (completed, withdrawn, and still enrolled) need to add up to the total number of students enrolled.

Enrollment status for all degree/certificate-seeking students for the current reporting period

a) Complete the following table for the applicable reporting period

	Number of degree/certificate seeking students	Number of degree/certificate seeking students who completed a program at your institution during the reporting period	Number of degree/certificate seeking students who did not complete during the reporting period but were still enrolled at your institution (i.e., last enrollment record at the end of the reporting period is not a withdraw record)	Number of degree/certificate seeking students who did not complete and withdrew from your institution (i.e., no completion record during the reporting period and the last enrollment record at the end of the reporting period is a withdraw record)
Race/ethnicity (IPEDS categories) AMERICAN INDIAN OR ALASKA NATIVE	Number	Number	Number	Number
	10	2	8	O
Race/ethnicity (IPEDS categories) ASIAN	Number	Number	Number	Number
	13	1	9	3
Race/ethnicity (IPEDS categories) BLACK OR AFRICAN AMERICAN	Number	Number	Number	Number
	42	4	32	6
Race/ethnicity (IPEDS categories) HISPANIC/LATINO	Number	Number	Number	Number
	70	10	44	16
Race/ethnicity (IPEDS categories) NATIVE HAWAIIAN OR OTHER PACIFIC ISLANDER	Number	Number	Number	Number
	1	O	1	O
Race/ethnicity (IPEDS categories) WHITE	Number	Number	Number	Number
	1,708	315	1,170	223

	Number of degree/certificate seeking students	Number of degree/certificate seeking students who completed a program at your institution during the reporting period	Number of degree/certificate seeking students who did not complete during the reporting period but were still enrolled at your institution (i.e., last enrollment record at the end of the reporting period is not a withdraw record)	Number of degree/certificate seeking students who did not complete and withdrew from your institution (i.e., no completion record during the reporting period and the last enrollment record at the end of the reporting period is a withdraw record)
Race/ethnicity (IPEDS categories) TWO OR MORE RACES	Number	Number	Number	Number
	66	7	42	17
Race/ethnicity (IPEDS categories) RACE/ETHNICITY UNKNOWN	Number	Number	Number	Number
	94	14	68	12
Race/ethnicity (IPEDS categories) NONRESIDENT ALIEN	Number	Number	Number	Number
	1	O	1	O

Enrollment - Gender/Age

10) Provide the unduplicated count of students who were enrolled at least once as a degree/certificate seeking student within the reporting period and their enrollment status at the end reporting period. The three statuses (completed, withdrawn, and still enrolled) need to add up to the total number of students enrolled.

Enrollment status for all degree/certificate-seeking students for the current reporting period

a) Complete the following table for the applicable reporting period

	Number of degree/certificate seeking students	Number of degree/certificate seeking students who completed a program at your institution during the reporting period	Number of degree/certificate seeking students who did not complete during the reporting period but were still enrolled at your institution (i.e., last enrollment record at the end of the reporting period is not a withdraw record)	Number of degree/certificate seeking students who did not complete and withdrew from your institution (i.e., no completion record during the reporting period and the last enrollment record at the end of the reporting period is a withdraw record)
Gender (IPEDS categories) WOMEN	Number	Number	Number	Number
	1,400	259	946	195
Gender (IPEDS categories) MEN	Number	Number	Number	Number
	605	94	429	82
Age (IPEDS categories) AGES 25 AND OLDER	Number	Number	Number	Number
	422	99	272	51
Age (IPEDS categories) AGES 24 AND YOUNGER	Number	Number	Number	Number
	1,583	254	1,103	226

	Number of degree/certificate seeking students	Number of degree/certificate seeking students who completed a program at your institution during the reporting period	Number of degree/certificate seeking students who did not complete during the reporting period but were still enrolled at your institution (i.e., last enrollment record at the end of the reporting period is not a withdraw record)	Number of degree/certificate seeking students who did not complete and withdrew from your institution (i.e., no completion record during the reporting period and the last enrollment record at the end of the reporting period is a withdraw record)
Age (IPEDS categories) AGE NOT AVAILABLE IN ADMINISTRATIVE RECORDS (E.G., IPEDS, FAFSA, ETC.)	Number	Number	Number	Number
	0	0	0	O

